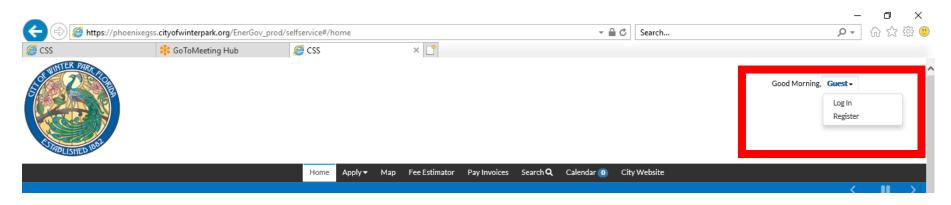
Applying for a Sub Permit

Step 1:Go to

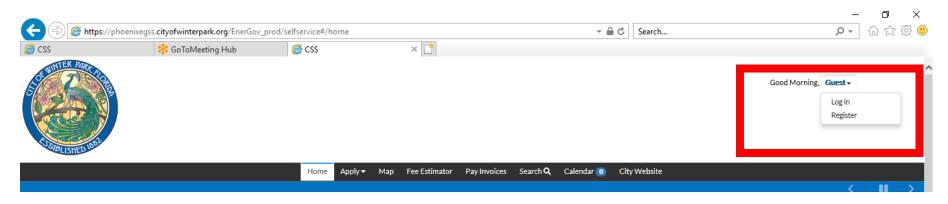
And Register-select in the top right corner



You will need a valid email address in order to register

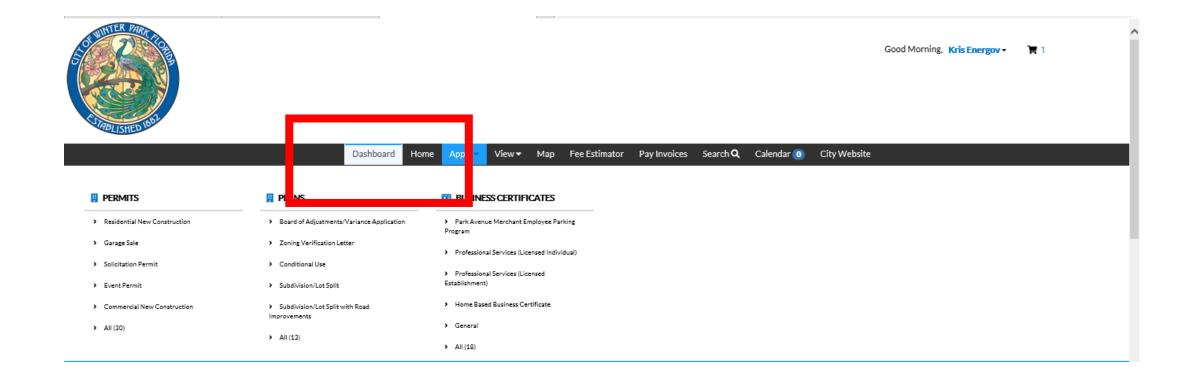
Step 2: Login

And Login



Use the Username and Password you just created

Step 3: Find the Permit to Add your Sub Permit Application



Step 3: Find the Permit to Add your Sub Permit Application

Select Active Permits



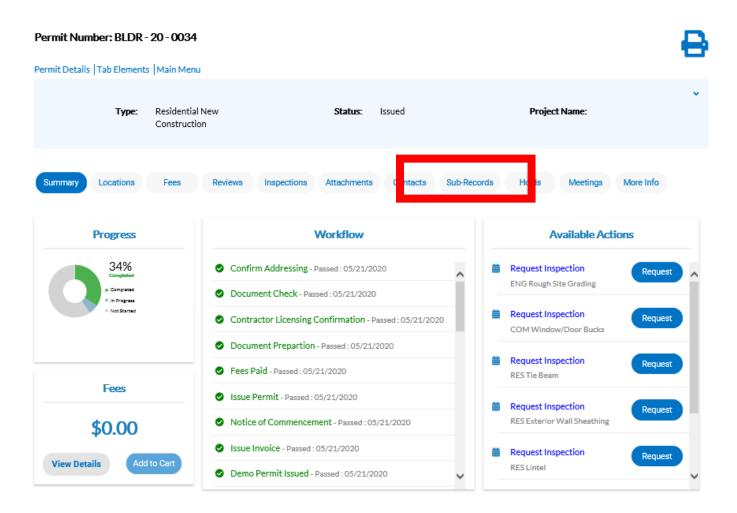
Step 3: Find the Permit to Add your Sub Permit Application

Either Select from the list or Search

My Permits			Search for permit nun	nber, project, or address Exact Match
Display Active Se	elect Case Type		xport	Sort Permit Number
Permit Number Project	Address	Permit Type	Status	Attention Reason
BLDC - 2020 - 0009	200	Commercial New Construction	Active, Attention	Failed Reviews
BLDC - 2020 - 0010	8675309	Commercial New Construction	Active, Attention, Recent	Failed Inspections
BLDC - 2020 - 0017	401 CORTLAND AVE WINTER PARK, FL	Commercial New Construction	Active, Recent	
BLDC - 2020 - 0020	100 Park Ave	Commercial New Construction	Active, Recent	
BLDO - 19 - 0031	356	Garage Sale	Active	
BLDO - 19 - 0032	adfgsdfg	Garage Sale	Active, Attention	On Hold Unpaid Fees
BLDR - 20 - 0026	90876 pine	Residential New Construction	Active	
BLDR - 20 - 0034	1616 PALMER AVE WINTER PARK, FL 32789275	Residential New Construction	Active, Recent	
ELEC-0003-2020	401 CORTLAND AVE WINTER PARK, FL	Electric Sub Permit	Active, Recent	
ELEC-0012-2020	1616 PALMER AVE WINTER PARK, FL 32789275	Residential Low Voltage	Active, Recent	

Step 3: Find the Permit to Add your Sub Permit Application

From the Permit Details Page Select "Sub-Records"



Step 4: Apply for your Sub Permit

Select the Sub Permit Type you wish to apply for and hit "Apply"

Туре:	Residential New Construction	Status: Issued	Project Name:
Summary Locations	Fees Reviews Insp	pections Attachments Contacts	Sub-Records Holds Meetings More Info
Existing Sub-Permits Rem Existing Sub-Permits	aining Sub-Permits Existing Sub-Pla	ans Remaining Sub-Plans Next Tab Pe	rmit Details Main Menu Sort Permit Number
Permit Number	Туре		Status
MECH-20-0003	Residential Mech	anical Sub Permit	Complete
Results per page 10 🗸	1-2of2 << < 1 > >>	>	
emaining Sub-Permits			Action
Type Residential Electric Temp	orary Pole		Action
Residential Plumbing Sub	permit		Apply
Residential Gas Sub Perm	it		Apply
Electric Sub Permit			Apply
Residential Roof Sub Perr	nit		Apply
Results per page 10 🗸	1-5of5 << < 1 > >>	>	

Step 4: Apply for your Sub Permit

If the Main Permit is still in Review Sub Permits can not be applied for until the permit is in Issued status

Permit Number Type Status No records to display. Status	Summary Locations Fees	Reviews 1 Inspections Att	achments Contacts S	ub-Records Holds	Meetings More Info
No records to display. Remaining Sub-Permits Type Action Commercial Plumbing Sub Permit The case you are applying for cannot be created due to business process prerequisites. Commercial Gas Sub Permit The case you are applying for cannot be created due to business process prerequisites. Electric Sub Permit The case you are applying for cannot be created due to business process prerequisites.	Existing Sub-Permits Remaining Sub-I Existing Sub-Permits	Permits Existing Sub-Plans Remaining	Sub-Plans Next Tab Permit	: Details Main Menu	Sort Permit Number
Remaining Sub-Permits Action Type Action Commercial Plumbing Sub Permit The case you are applying for cannot be created due to business process prerequisites. Commercial Gas Sub Permit The case you are applying for cannot be created due to business process prerequisites. Electric Sub Permit The case you are applying for cannot be created due to business process prerequisites.	Permit Number	Туре		Status	
TypeActionCommercial Plumbing Sub PermitThe case you are applying for cannot be created due to business process prerequisites.Commercial Gas Sub PermitThe case you are applying for cannot be created due to business process 	No records to display.				
Commercial Plumbing Sub Permit The case you are applying for cannot be created due to business process prerequisites. Commercial Gas Sub Permit The case you are applying for cannot be created due to business process prerequisites. Electric Sub Permit The case you are applying for cannot be created due to business process prerequisites.	Remaining Sub-Permits				
Commercial Gas Sub Permit be created due to business process prerequisites. Electric Sub Permit The case you are applying for cannot be created due to business process prerequisites. Electric Sub Permit The case you are applying for cannot be created due to business process prerequisites.	Туре				Action
Electric Sub Permit be created due to business process prerequisites. The case you are applying for cannot be created due to business process prerequisites.	Commercial Plumbing Sub Permit				be created due to business process
be created due to business process prerequisites.	Commercial Gas Sub Permit				be created due to business process
Mechanical Commercial Sub Permit The case you are applying for cannot	Electric Sub Permit				be created due to business process
	Mechanical Commercial Sub Permit				The case you are applying for cannot

Step 5: Add a location

The Address for the Project should be provided. Verify it is correct then select "Next"

Residential Ty	al Gas S	iub Permi	it 3 Contacts	4 More Info	Attachm	nents	6 Signature	Total Total <t< th=""></t<>
m	2 ype		Contacts	4 More Info	Attachm	nents	6 Signature	7 Review and Submit
m	ype		Contacts	More Info	Attachn	nents	Signature	Review and Submit
32789- Z								
er 80								
								Sa + Draft Next
								30

Step 6: Add Permit Details

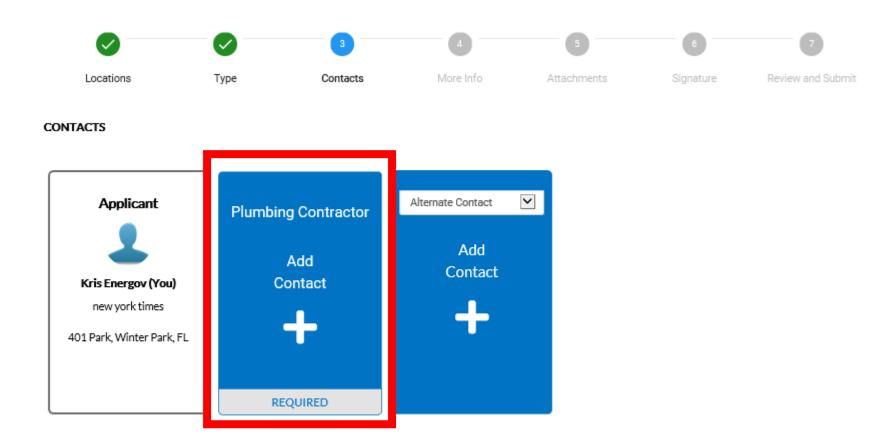
Complete all required field identified with "*". This will differ depending on the permit type. Once complete select the next button

Apply for Permit - Residential Gas Sub Permit *REQUIRE										
Locations	2 Type	3 Contacts	A More Info	5 Attachments	6 Signature	7 Review and Submit				
PERMIT DETAILS			_							
* Permit Type	Residential Gas Sub P	ermit 🔽								
Description	gas for new sfr									
*Valuation	2000									




Step 6: Add Required Contractor

Select the Required Contractor to Add Based on Permit Type



Step 6: Add Required Contractor

Select the Required Contractor to Add Based on Permit Type



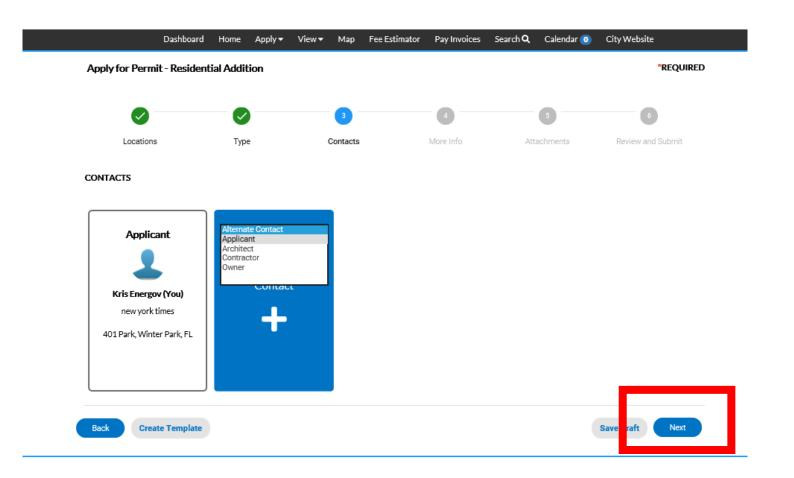
Step 6: Add Contacts

Search for your Contractor. If the Contractor is not listed they must first register with city by emailing required license and insurance information to permits@cityofwinterpark.org. Once found select "Add"

	Dashboard	Home Ap	oply ⊤ V	∕iew ▼	Map Fee E	stimator	Pay Invoices	Search Q	Calendar 🕕	City Websi	te
Back to Appli	cation										
Add Contact	t										
Add Contact A	s : Plumbing Contrac	tor									
Search	Enter Manually M	ly Favorites									
Search piner		٩									
Search piner		٩								Sort	Relevance 🔽
Search ^{piner} Favorite	First Name		st Name		Address		Company	,	Email	Sort	Relevance 🔽
	First Name Piner	Las			Address 60 S Ivanh Orlando FL		Company	,	Email Pinersm@gr		Relevance V
		L a st Mar	st Name		60 S Ivanh	. 30804 SYTH RD	Company A&E FAC SERVICE,	TORY		nail.com	
Favorite	Piner	Lasi Mar RAF	st Name rkovchick		60 S Ivanh Orlando FL 3825 FOR WINTER P	. 30804 SYTH RD	A&E FAC	TORY	Pinersm@gr PINER.MAR	nail.com	Add
Favorite	Piner HOWARD	Lasi Mar RAF	st Name rkovchick PHAEL		60 S Ivanh Orlando FL 3825 FOR WINTER P	. 30804 SYTH RD	A&E FAC	TORY	Pinersm@gr PINER.MAR	nail.com	Add Add

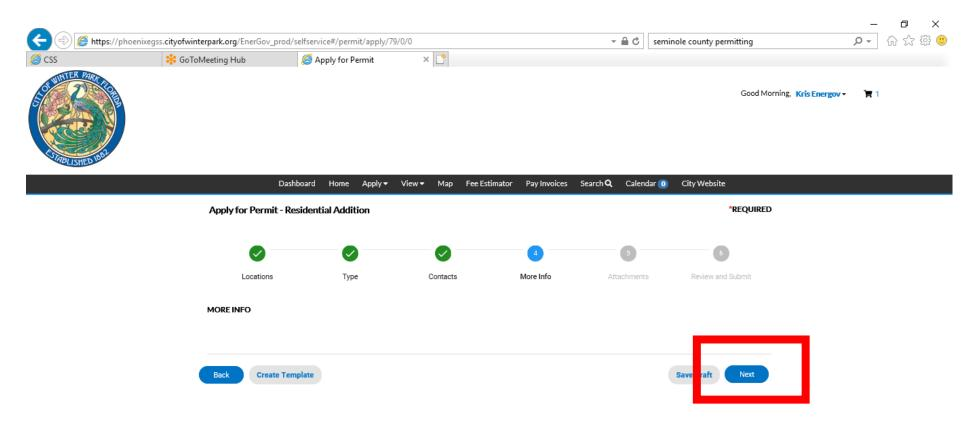
Step 6: Add Contacts

Once all Contact have been added select the blue "Next" button



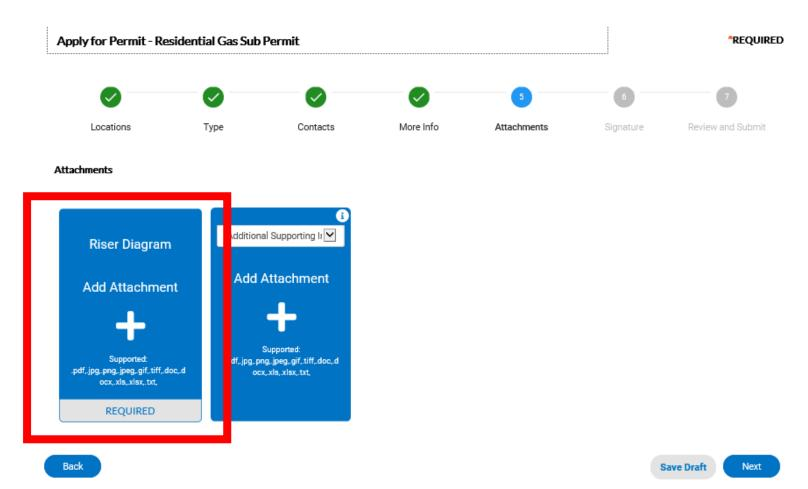
Step 7: More Info

If requested to provide additional information please complete before selecting blue "Next" button to continue



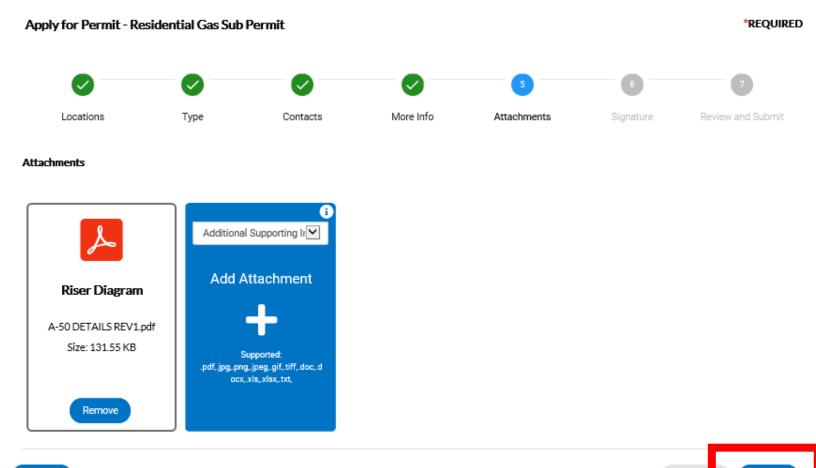
Step 7: Attachments

Upload scanned documents as required for the type of permit. Files may not be duplicated in multiple folders. All required documents types must be uploaded in order to continue with application. Once complete select the blue "Next" button



Step 7: Attachments

Upload scanned documents as required for the type of permit. Files may not be duplicated in multiple folders. All required documents types must be uploaded in order to continue with application. Once complete select the blue "Next" button



Save Dr

Back

Step 8: Complete Signature Page

Upload scanned documents as required for the type of permit. Files may not be duplicated in multiple folders. All required documents types must be uploaded in order to continue with application. Once complete select the blue "Next" button

Apply for Permit - Re	sidential Gas Sub	Permit			*REQUIRE		
					6	7	
Locations	Туре	Contacts	More Info	Attachments	Signature	Review and Submit	
SIGNATURE							
* Please type your name as	s consent to electron	ically sign this applicatio	n. krs				
Enable Type Signature 🗧	krs						
Kris Energov June, 10 2020							
X.							
- krs							
L							

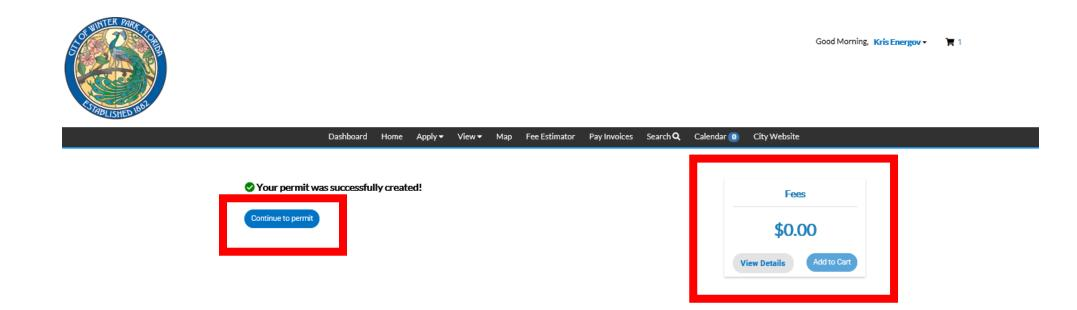
Step 9: Submit Application

Verify that all information on the Review and Submit page is correct. When ready select blue "Submit" button

	Dashboard	Home	Apply 🔻	View 🕶	Мар	Fee Estimator	Pay Invoices	Search Q	Calendar 🧿	City Website
Apply for Perm	it - Resident	ial Addit	ion							*REQUIRE
		 Image: A start of the start of							 Image: A start of the start of	6
Locations	3	Туре	2		Contacts		More Info	Att	achments	Review and Submit
Locations										
Loca	tion			401 S PA	RK AVE	WINTER PARK, F	32789-4319			
Parc	el Number			3022059	400660	10				
Basic Info										
Туре	•			Resident	ial Additi	ion				
Desc	ription			a single f	amily add	dition				
Squa	ire Feet			1000						
Valua	ation			125000						
Appl	ied Date			05/19/20	020					

Step 8: Pay Submittal Fees

If a submittal fee is required at time of submittal the fees are shown and you would select blue "Add to Cart" to complete payment. Once fees are paid click



Step 9: Permit Status

Your permit number is now assigned. From this page one can view the status of their application as it moves through the workflow. You will receive notices via email as well when actions are necessary to be completed.

mit Number: GAS-2			
Туре:	Residential Gas Sub Permit	Status: Submitted - Online	Project Name:
ummany Locations	Fees Reviews Inspe	ections Attachments Contacts Su	ub-Records Holds Meetings More Info
Progress		Workflow	Available Actions
0% • Completed	O Confirm Appl	ication Complete	
In Program Not Started	O Issue Invoice		
	O Fees Paid		
	O Issue Permit		•
Fees	O RES Gas Roug	gh Inspection -	No Actions
\$0.00	O Res Gas final	inspection -	
View Details Add	I to Cart		

Step 9: Permit Issuance

Once Permit has been approved and any outstanding fees have been paid the permit is ready to issue and print. Select the "Printer" Icon.

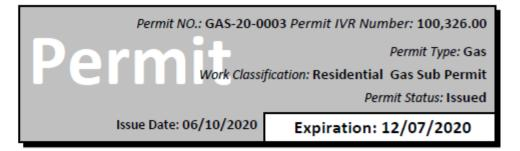
Dashbo	ard Home	Apply 🕶	View 🕶	Мар	Fee Estimator	Pay Invoices	Search	Q Calendar	City Website
Permit Number: GAS-20-									•
Permit Details Tab Elements	Main Menu								
- //	Residential Gas Permit	Sub			Status: Issued			Project Name	5
Summary Locations	Fees F	Reviews	Inspection	s At	tachments Cor	ntacts Sub-Re	ecords	Holds Mee	tings More Info
Progress				Wo	kflow			Availat	le Actions
60%		🛛 Confirm	Applicatio	on Comp	lete - Passed : 06/10	/2020	#	Request Inspection	nequeor
Completed In Progress		Assess F	ees - Passe	ed : 06/10	/2020			RES PLUM Gas Roug	h
Not Started		Issue Pe	rmit - Pass	ed : 06/10)/2020				
		O RES Gas	Rough Ins	pection	-				
		O Res Gas	final inspe	ction -					
Fees									
\$0.00									

Step 9: Permit Issuance

Permit lists Inspection types that can be requested through Customer Self Service or Automated Phone Line



City of Winter Park 401 S Park Ave, Winter Park, FL 32789



Location Address

Parcel Number

1616 PALMER AVE, WINTER PARK, FL 32789-2753

302205159201080

Contacts

new york times 401 S Park AVE, Winter Park, FL 32789 krsenergov	Applicant @hotmail.com	Piner Markovchick 60 S Ivanhoe BLVD, Orlando, (207)491-8948	FL 30804	Plumbing Contractor 804 Pinersm@gmail.com	
Description: gas for new sfr		uation: \$2,000.00 al Sq Feet: 3,600.00	Inspection Requests: 407-599-3550		
Fees Amount	Payments	Amt Paid	Inspections:		
	Total Fees		Inspection Type		
Total:			RES Gas Rough Inspection	701	
Total.	Amount Due:		Res Gas final inspection 701		